

Visit us online: www.pumpsupplies.co.uk

# **Flygt 3153**

### **Electric Submersible Pump**

- Cast Iron submersible pump available with a N (adaptive or standard), channel, vortex, chopper, or grinder impeller
- Available in guide rail, free standing or dry well installations

• Highly efficient pump performance

T: 01452 726999 F: 01452 721746

E: sales@pumpsupplies.co.uk

www.pumpsupplies.co.uk





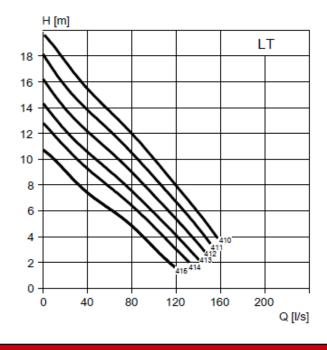
### N 3153 LT (Self Cleaning Impeller):

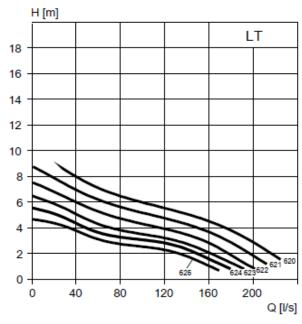


Product:	N 3153 LT
Impeller Type:	Self Cleaning
Installation Types:	P, S, T, Z
kW:	7.5-13.5kW
Discharge:	200/250mm
Weight (Approx.):	320kg
Voltage/Phase:	400/3
Rated Current (A)	16.0-27.0
Height (Approx.):	993mm
Width (Approx.):	964mm

Part	Material
Major Castings:	Cast Iron
Impeller:	Cast Iron
Pump Housing:	Cast Iron
Volute:	Cast Iron
Shaft:	Stainless Steel







#### **APPLICATIONS**

Wastewater Pumping | Cooling Water | Process Water | Sludge Handling Industrial Effluent | Storm Water | Raw Water | Pumping Stations

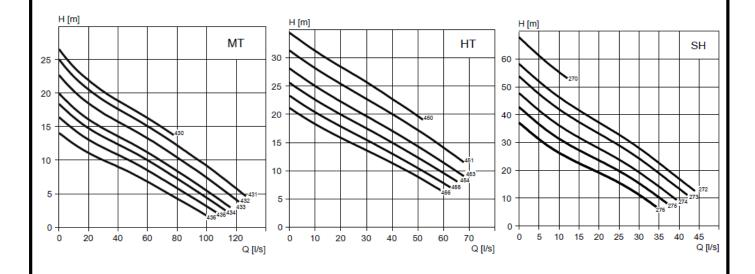


### N 3153 MT, HT & SH (Self Cleaning Impeller):



Product:	N 3153 MT	N 3153 HT	N 3153 SH
Impeller Type:	Self Cleaning	Self Cleaning	Self Cleaning
Installation Types:	P, S, T, Z	P, S, T, Z	P, S, T, Z
kW:	7.5-13.5kW	7.5-13.5kW	11-15kW
Discharge:	150mm	100mm	80mm
Weight (Approx.):	218kg	210kg	252kg
Voltage/Phase:	400/3	400/3	400/3
Rated Current (A)	16.0-27.0	16.0-27.0	19.0-27.0
Height (Approx.):	890mm	870mm	901mm
Width (Approx.):	750mm	735mm	726mm

Part	Material	Material	Material
Major Castings:	Cast Iron	Cast Iron	Cast Iron
Impeller:	Cast Iron	Cast Iron	Cast Iron
Pump Housing:	Cast Iron	Cast Iron	Cast Iron
Volute:	Cast Iron	Cast Iron	Cast Iron
Shaft:	Stainless Steel	Stainless Steel	Stainless Steel



#### **APPLICATIONS**

Wastewater Pumping | Cooling Water | Process Water | Sludge Handling Industrial Effluent | Storm Water | Raw Water | Pumping Stations



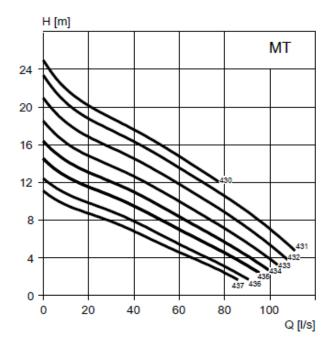
### F 3153 MT & HT (Chopper Impeller):

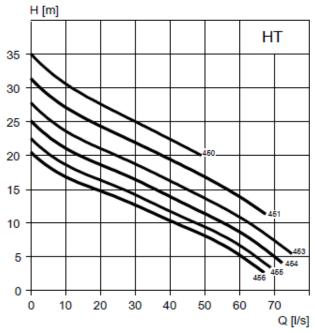


Product:	F 3153 MT	F 3153 HT
Impeller Type:	Chopper	Chopper
Installation Types:	P, S, T, Z	P, S, T, Z
kW:	7.5-13.5kW	7.5-13.5kW
Discharge:	150mm	100mm
Weight (Approx.):	218kg	210kg
Voltage/Phase:	400/3	400/3
Rated Current (A)	16.0-27.0	16.0-27.0
Height (Approx.):	890mm	870mm
Width (Approx.):	750mm	735mm

Part	Material	Material
Major Castings:	Cast Iron	Cast Iron
Impeller:	Cast Iron	Cast Iron
Pump Housing:	Cast Iron	Cast Iron
Volute:	Cast Iron	Cast Iron
Shaft:	Stainless Steel	Stainless Steel







#### **APPLICATIONS**

Wastewater Pumping | Cooling Water | Process Water | Sludge Handling Industrial Effluent | Storm Water | Raw Water | Pumping Stations

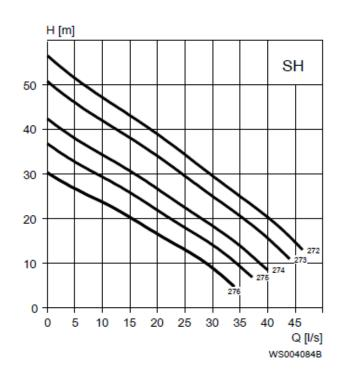


### F 3153 SH (Chopper Impeller):



Product:	F 3153 SH
Impeller Type:	Chopper
Installation Types:	P, S, T, Z
kW:	11-15kW
Discharge:	80/100mm
Weight (Approx.):	252kg
Voltage/Phase:	400/3
Rated Current (A)	19.0-27.0
Height (Approx.):	901mm
Width (Approx.):	726mm

Part	Material
Major Castings:	Cast Iron
Impeller:	Cast Iron
Pump Housing:	Cast Iron
Volute:	Cast Iron
Shaft:	Stainless Steel







#### **APPLICATIONS**

Wastewater Pumping | Cooling Water | Process Water | Sludge Handling Industrial Effluent | Storm Water | Raw Water | Pumping Stations

Founded in 1982, Pump Supplies is a leading supplier of Electric submersible pumps into the UK and Irish market. Operating out of 5 strategically located depots our business specialises in all aspects of submersible pumps, from hire & sales to servicing and pump station installations.



#### HEAD OFFICE: CENTRAL DISTRIBUTION WAREHOUSE:

Llewellyn's Quay

The Docks

Port Talbot

SA13 1RF

Unit 1, The Old Airfield

Moreton Valence

Gloucester

GL2 7NG

Tel: 01639 895815 Tel: 01452 726999